

- Ø12.7mm mounting
- Black anodised aluminium housing
- · Colour diffused lens with a wide viewing angle
- Sealed to IP67
- Suitable for high vibration applications
- Internal reverse protection diode fitted as standard in all voltage models
- Pack Quantity = 10 Pieces

#### specifications

#### Typical characteristics (Ta = $25^{\circ}$ C)

Part Number	Colour	Voltage Vac/dc	Current DC (mA)	Luminous Intensity (mcd)	Wave Length (nm)	Operating Temp. (°C)	Storage Temp. (°C)	De-rating Graphs
651-105-21	Red	12 Vdc	20	95	625	-40 - +85	-40 - +85	В
651-111-21	Yellow	12 Vdc	20	45	590	-40 - +85	-40 - +85	В
651-114-21	Green	12 Vdc	20	45	565	-40 - +85	-40 - +85	С
651-105-23	Red	24-28 Vdc	20	95	625	-40 - +85	-40 - +85	В
651-111-23	Yellow	24-28 Vdc	20	45	590	-40 - +85	-40 - +85	В
651-102-21	Red	12 Vdc	19	500	660	-40 - +85	-40 - +85	В

^ = Voltage for 20mA product is Vf at 20mA, not Vopr

- Products must be de-rated according to the de-rating information. Each de-rating graph refers to

specific LEDs. Please refer to graphs on page 3.

- Luminous intensity is measured at 20mA on a discrete LED unless otherwise stated.



#### to order please contact us on: t: +44 (0)1229 582 430 f: +44 (0)1229 585 155 e: sales@marl.co.uk w: www.leds.co.uk

© marl international limited technical documentation has been designed by marl international limited for the intention of providing information, which must not be copied or released to a third party without prior written consent from marl international limited. the information provided does not constitute part of any order or contract and should not be regarded as a representation relating to either products or service. no responsibility can be assumed for inaccuracies or printing errors. marl international limited reserve the right to alter without notice the specification or any conditions of supply for product or service.

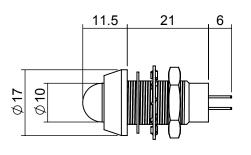


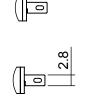
marl international limited - dsn 651 - version 2013-09-24-173504

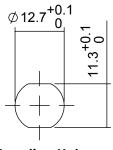
page 1 of 5

#### technical data

M/A/R/L







**Mounting Hole** 

Dimensions in mm (typical) Not to scale Anode termination denoted by red indicator Mounting hole to be clean and burr free

#### housing material push on connectors Body Black Anodised Aluminium 14.5 **Bright Nickel Plated Brass** Nut Panel Seal Viton **Fresnel Lens** Epoxy 3.7 PC5430 Resin Encapsulation Lock Washer Spring Steel 925-000-00 should be used with the 651 series lamp and in brass tin plated Termination Dimensions in mm (typical). Not to scale. Header

#### technical characteristics

Series	Max. Power Dissipation	Max. Reverse Voltage	Panel Cutout	Nut Mounting Torque	Min. Mounting Centres	Max. Panel Thickness
651	1000	3*/1000^	12.7	1.0	19.5	1.5 - 8.0
units	mW	Vdc	mm	Nm	mm	mm

\* = Current Version ^ = Voltage Version

#### optional flying lead terminations

Order Code	Supply	Wire	Wire	No/Diameter	Diameter	Comments
Suffix	Voltage	Colour	Length	of Conductor	Insulation	
19	DC products	Red-anode/ Black-cathode	1000mm	19/0.15mm	1.2mm	Customised lengths available

#### to order

#### to order please contact us on: t: +44 (0)1229 582 430 f: +44 (0)1229 585 155 e: sales@marl.co.uk w: www.leds.co.uk

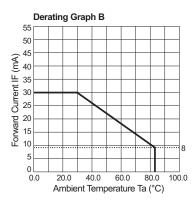
© marl international limited technical documentation has been designed by marl international limited for the intention of providing information, which must not be copied or released to a third party without prior written consent from marl international limited. the information provided does not constitute part of any order or contract and should not be regarded as a representation relating to either products or service. no responsibility can be assumed for inaccuracies or printing errors. marl international limited reserve the right to alter without notice the specification or any conditions of supply for product or service.

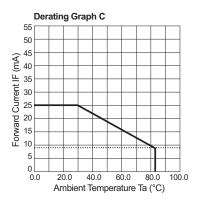


marl international limited - dsn 651 - version 2013-09-24-173504

### M/A/R/L

#### de-rating information





#### also available

#### Part numbers also available in the 651 series:

Part Number	Colour	Voltage Vopr	Part Number	Colour	Voltage Vopr	Part Number	Colour	Voltage Vopr
651-102-04	Red	20 mA dc	651-105-24	Red	48 Vdc	651-114-22-08	Green	24 Vdc
651-102-20	Red	5/6 Vdc	651-105-75	Red	110 Vac 50 Hz	651-114-23	Green	28 Vdc
651-102-22	Red	24 Vdc	651-105-75-07	Red	110 Vac 50 Hz	651-114-75	Green	110 Vac 50 Hz
651-102-22-07	Red	24 Vdc	651-105-75-08	Red	110 Vac 50 Hz	651-114-75-08	Green	110 Vac 50 Hz
651-102-22-08	Red	24 Vdc	651-105-76	Red	230 Vac 50 Hz	The products listed here illustrate all of the options available to order. These products may have custom modifications that alter their operation beyond the		
651-102-23	Red	28 Vdc	651-105-76-08	Red	230 Vac 50 Hz			
651-102-24	Red	48 Vdc	651-111-04	Yellow	20 mA dc			
651-102-75	Red	110 Vac 50 Hz	651-111-20	Yellow	5/6 Vdc			
651-102-76	Red	230 Vac 50 Hz	651-111-22	Yellow	24 Vdc			
651-102-76-08	Red	230 Vac 50 Hz	651-111-22-08	Yellow	24 Vdc			
651-105-04	Red	20 mA dc	651-111-48	Yellow	60 Vdc	generic information contained within this		ned within this
651-105-20	Red	5/6 Vdc	651-111-75	Yellow	110 Vac 50 Hz	datasheet. Please contact sales for		
651-105-22	Red	24 Vdc	651-111-76	Yellow	230 Vac 50 Hz	further information.		
651-105-22-08	Red	24 Vdc	651-114-04	Green	20 mA dc			
651-105-22-15	Red	24 Vdc	651-114-20	Green	5/6 Vdc	* = These products do not contain		
651-105-23-15	Red	28 Vdc	651-114-22	Green	24 Vdc	integral resistors		

#### to order

#### to order please contact us on: t: +44 (0)1229 582 430 f: +44 (0)1229 585 155 e: sales@marl.co.uk w: www.leds.co.uk

© marl international limited technical documentation has been designed by marl international limited for the intention of providing information, which must not be copied or released to a third party without prior written consent from marl international limited. the information provided does not constitute part of any order or contract and should not be regarded as a representation relating to either products or service. no responsibility can be assumed for inaccuracies or printing errors. marl international limited reserve the right to alter without notice the specification or any conditions of supply for product or service.



marl international limited - dsn 651 - version 2013-09-24-173504

#### also available continued

	<b>M</b>	<b>A</b> /	<b>R</b> /	L
--	----------	------------	------------	---

Part Number	Colour	Voltage Vopr
651-114-75-15	Green	110 Vac 50 Hz
651-114-76	Green	230 Vac 50 Hz
651-114-76-08	Green	230 Vac 50 Hz
651-135-22	Red/Green	24 Vdc

#### to order

to order please contact us on: t: +44 (0)1229 582 430 f: +44 (0)1229 585 155 e: sales@marl.co.uk w: www.leds.co.uk

© marl international limited technical documentation has been designed by marl international limited for the intention of providing information, which must not be copied or released to a third party without prior written consent from marl international limited. the information provided does not constitute part of any order or contract and should not be regarded as a representation relating to either products or service. no responsibility can be assumed for inaccuracies or printing errors. marl international limited reserve the right to alter without notice the specification or any conditions of supply for product or service. marl international limited - dsn 651 - version 2013-09-24-173504





### design considerations

#### Electro-Static Discharge (ESD)

Build up of electro-static discharge occurs in many situations involving people moving and handling products. The range of possible situations is very diverse but voltage levels as high as several thousand volts can and do arise in many individual situations. When an operator charged up to these levels handles a static sensitive device, there is a very probable likelihood that the device will be irreversibly damaged. It is essential that precautions are taken at all stages during manufacture and assembly of these products. Although LEDs were never considered to be static sensitive devices, changes in manufacturing technology and materials used to produce higher intensity products over a large range of the wavelength spectrum have changed this. Marl has an approved system of ESD control from goods in, through production and into final packing and despatch. Marl recommend all users of LED based products follow the guidelines of BS 100015.

#### **Power De-Rating**

The forward voltage/ current value of an LED is dependant upon the ambient temperature of the environment in which it is operated. Therefore, care must be taken to operate the LED at the correct voltage/ current values, depending upon the ambient temperature. Consequently, a recommendation regarding operating voltages and currents is given in order to address these temperature effects. This recommendation is termed 'de-rating'. It is usual for forward voltages and currents to be specified for ambient temperature of 25°C. However, because the values of these qualities vary with temperature, please refer to the de-rating graphs for correct operation. Marl accept no liability for any product that is operated higher than the stated voltage.

#### to order

to order please contact us on: t: +44 (0)1229 582 430 f: +44 (0)1229 585 155 e: sales@marl.co.uk w: www.leds.co.uk

© marl international limited technical documentation has been designed by marl international limited for the intention of providing information, which must not be copied or released to a third party without prior written consent from marl international limited. the information provided does not constitute part of any order or contract and should not be regarded as a representation relating to either products or service. no responsibility can be assumed for inaccuracies or printing errors. marl international limited reserve the right to alter without notice the specification or any conditions of supply for product or service. marl international limited - dsn 651 - version 2013-09-24-173504



page 5 of 5